•









Table of Contents

INTRO TO WETWALL
pg. 4-9

LIVING WITH WETWALL pg. 10-19

COMMERCIAL APPLICATIONS
pg. 20-25

DESIGN COLLECTIONS
All Designs Overview, pg. 28-29
Pro Designs, pg. 30-41

Menards Designs, pg. 42-47 Lowe's Designs, pg. 48-51

SKUS & SPECS pg. 52-53

ACCESSORIES
pg. 54-55

HOW TO BUY
pg. 56-57



Meet the modern alternative to tile

AND PREPARE TO LOSE YOUR MARBLE(S)

with a revolutionary design material that transforms bathrooms quicker, cheaper and easier.

IT'S KIND OF LIKE DRYWALL. EXCEPT IT'S WETWALL.



PATENTED WATERPROOF PANEL SYSTEM

Installs seamlessly with customizable tongueand-groove panels & color-matched sealant.



DARING DESIGNS

Looks like marble, stone or wood—including abstract patterns—and weighs a lot less.



SPEEDY DELIVERY & INSTALLATION

In hand in 2 weeks, in the bathroom in 2.5 hours. Plus, exceptional, reliable service.





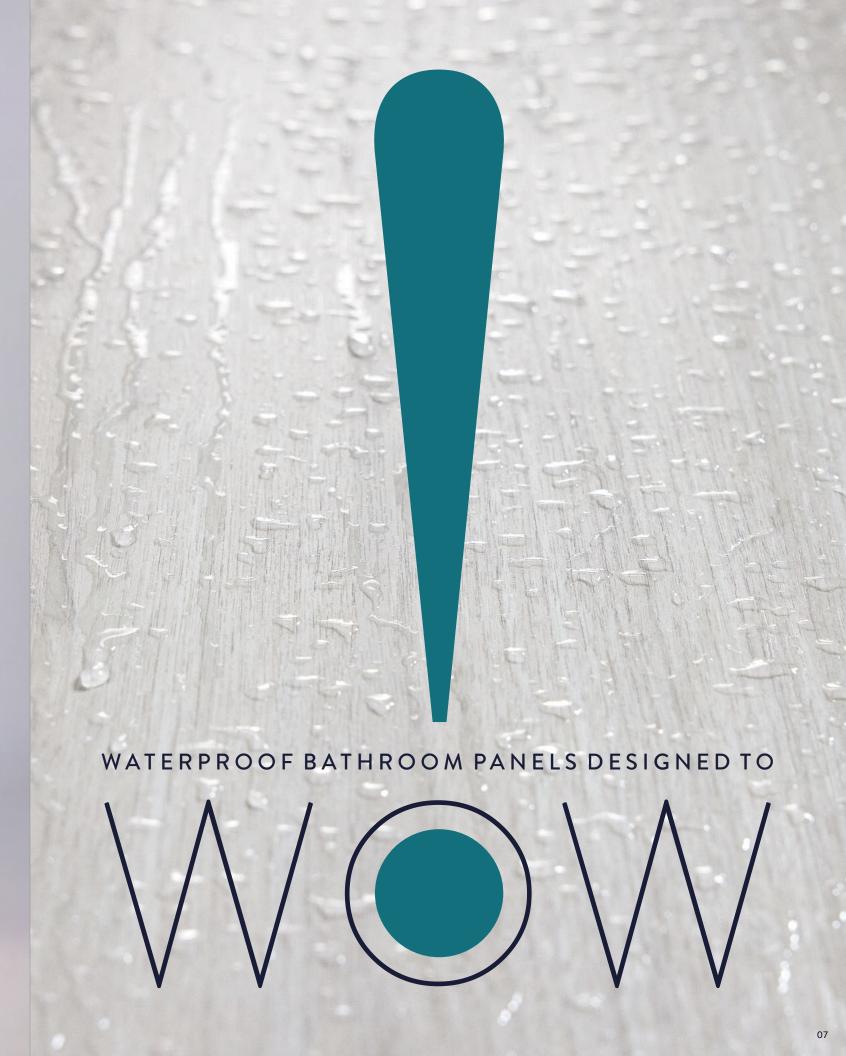
SCRATCH-& SCUFF-RESISTANT AEON™ TECHNOLOGY

Does double duty: works hard in busy bathrooms & looks luxe longer.



ANTIMICROBIAL PROTECTION

Inhibits the growth of bacteria, mold and mildew, cleans easily and won't wash off.



06

Tile



Wetwall



COMPLICATED
INSTALLATION
PROCESS



HARD-TO-CLEAN GROUT



LOTS OF HEAVY MATERIALS





EASILY
INSTALLS
IN A SNAP



NO GROUT, NO PROBLEM



LARGE YET
LIGHTWEIGHT
WALL PANELS

WASHING OUT THE COMPETITION

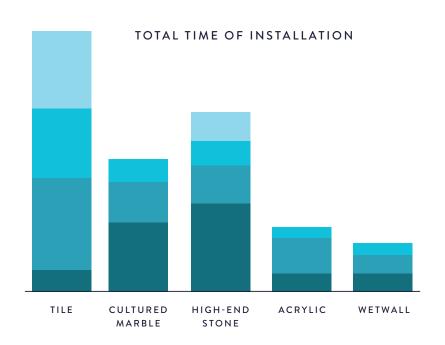
No other surface compares to the revolutionary, waterproof material of Wetwall. It out-beauties stone, outperforms marble and out-simplifies tile—creating luxury looks without the black-tie pricetag.

Oh and did we mention that it's a tongueand-groove panel system you can easily install yourself?



AT YOUR DOOR
IN 2 WEEKS,
IN THE BATHROOM
IN 2.5 HOURS.





DISCOVER WHY WETWALL
STACKS UP AGAINST
THE COMPETITION







When families need a new bathroom, but can't manage without the old one, they turn to Wetwall. Thanks to the convenience of the tongueand-groove system, our waterproof panels snap into place, right over worn-out tile.



Worry-free walls that are ready for whatever

Our durable panels perform well under pressure—designed to withstand everyday use, no matter what the day brings.



"ин он"

"OH WOW"



Soap & water keeps it clean.

PERFECT FOR BUSY FAMILIES



These walls are

WATERPROOF. YUCK-PROOF. LIFE-PROOF. YAWN-PROOF.

Made to withstand mildew or mishaps, spills & splatters—Wetwall has it covered.



Pro Design
ARIA WHITE

Pro Design STACCATO

Can't decide on just one design?

THEN DON'T.

Pro Designs can mix & match and install on every wall, every corner...even the ceiling. Customize and order panels for your bathroom's unique specifications through a Kitchen & Bath Showroom or contractor.



SHOP ALL
PRO DESIGNS


12

PERFECT FOR DIYers

Dream i Do it...
yourself.

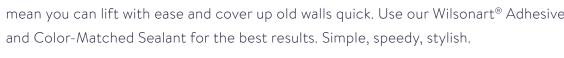
Tired of that tired, old tile? Just cover it up. These lightweight yet large-scale panels mean you can lift with ease and cover up old walls quick. Use our Wilsonart® Adhesive

Delivered to your door in 2 weeks. In your bathroom in as little as 2.5 hours.



Bullnose edge installation means no extra trim required.


















5 SEAMLESS




SCAN FOR COMPLETE INSTALLATION & HOW-TO RESOURCES

EASY TO LOVE & LIVE WITH.








AEON™ Enhanced Scratch- & Scuff-Resistant Performance Technology keeps walls durable & protected.

Withstands spills & splatters, plus inhibits the growth of stain- & odor-causing mold, mildew and bacteria.





Who wants a lukewarm shower?







Wow...that's not real marble?

Having guests over? Suddenly no house tour is complete without a stop at your magnificent new bathroom.

From modern to classic, elegant to timeless, Wetwall elevates the aesthetic of any bathroom and coordinates with new or existing fixtures. Our wall panels rival large slabs of stone, creating a seamless finish that looks just as luxurious as the real thing but costs a lot less.



COMMERCIAL APPLICATIONS

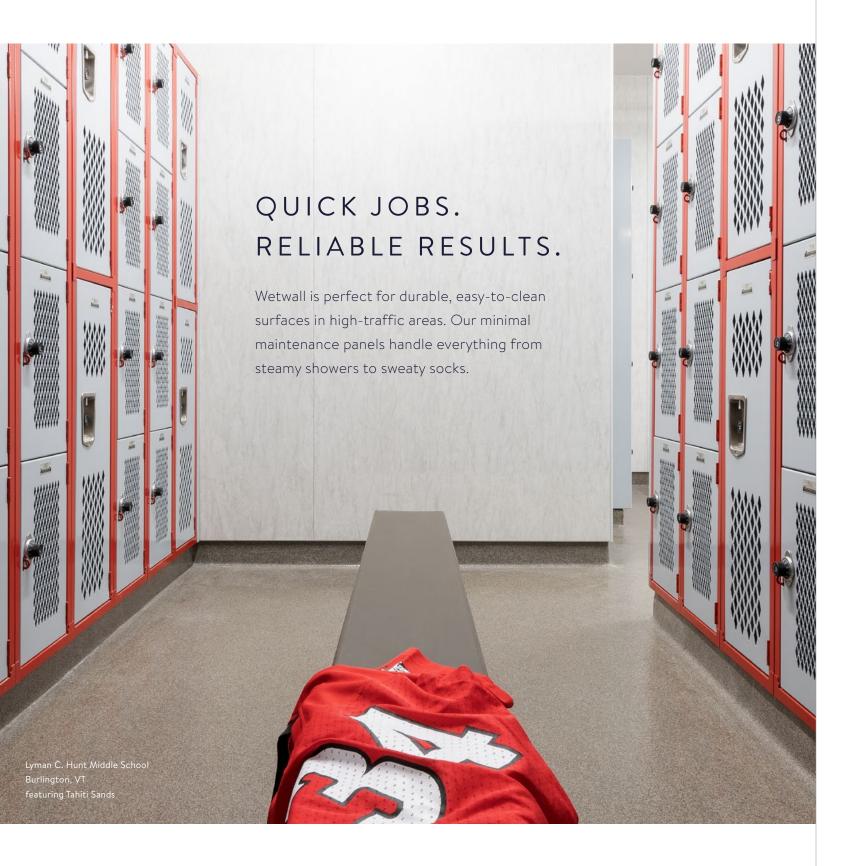



PERFORMANCE THAT'S RIGHT AT HOME.

(Even when it's not a home.)

Wetwall's panel system is waterproof, scratch- & scuff-resistant, and EPA-approved antimicrobial. It makes perfect sense for commercial applications where durability and cleanliness are a priority, such as hotels, hospitals, schools and other shared spaces.

COMMERCIAL APPLICATIONS

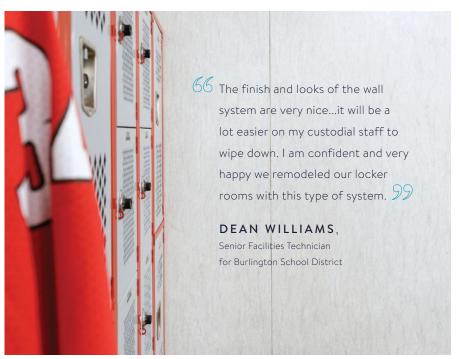




Vermont Middle
School elevates
athletic facilities
with Wetwall



DON'T TAKE OUR WORD FOR IT. VIEW MORE ABOVE.



COMMERCIAL APPLICATIONS



















I can do it myself?
Installs in a snap?
Goes right over tile?
It won't get scratched?
It's that light?
No grout?
That's not real marble?
It's not on backorder?





A work of art.

WE'VE DISGUISED DURABILITY WITH LUXURY

Sophisticated style? Without a doubt.

Daring designs?

So many to choose from.

Our design-forward finishes recreate stunning, seamless looks that mimic marble, stone and wood—plus abstract patterns.



Without the work.

AVAILABLE IN 2 WAYS, WITH EXCLUSIVE DESIGNS TO MATCH



Fully Customizable Panels

PRO DESIGNS COLLECTION

Create the look of luxury with panels sized to any specification. Available through kitchen & bath showrooms and contractors.



Bath & Shower Surround Kits

MENARDS & LOWE'S

DESIGNS COLLECTIONS

Think inside the box, with almost everything you need to install. Pre-cut bath & shower kits conveniently come in standard sizes.

- PRO DESIGNS

NEW DESIGN

DARLINGTON CHERRY W7058



TUSCANY MARBLE W7057



W7008



W7004



ARIA WHITE W7001



LEGACY ASH W7042

MENARDS DESIGNS



TAHITI SANDS W7027



LARISIS MARBLE W7054



CALACATTA STATUARIO W7036



AUGUSTA CALACATTA W7055



TAHOMA ASH W7059



WHITE SANDS W7060



NESTOS MARBLE W7026



COSTA GREY



BIANCO GRANITE W7007



VIENNA MARBLE W7006



MARMAFINO W7019



V7015



SPANISH SANDS W7014



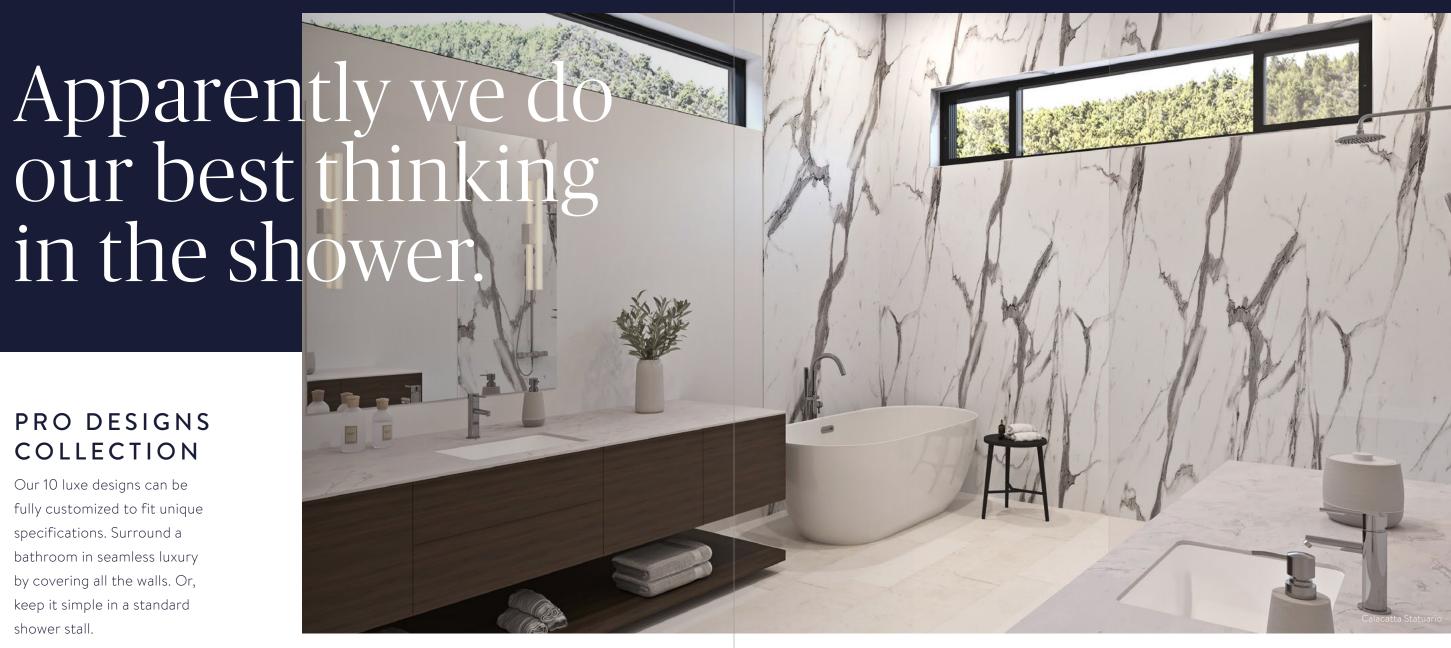
in the shower.

PRO DESIGNS COLLECTION

Our 10 luxe designs can be fully customized to fit unique specifications. Surround a bathroom in seamless luxury by covering all the walls. Or, keep it simple in a standard shower stall.



SHOP THE PRO DESIGNS COLLECTION











NEW DESIGN

Tuscany Marble

Subtle bronze veining warms up this white textured marble, creating a look that's both crisp and rich.



Augusta Calacatta

Bold, large-scale grey charcoal striations and warm shadows offset a milky white background to create classic elegance with a bit of playfulness. It's luxury and personality, all at once.








Calacatta Statuario

This bright-white marble design boasts varying sizes of light grey, grey and black veining for a bold look brimming with grandeur.




Larisis Marble

W7054

Cool-tinged greys and wispy streaks throughout this ultra-modern pattern add a graceful, tiled look for a clean and casual space.







Torrone Marble

N7008

Surround yourself in classic elegance with a bit of play. Subtle grey veining on a crisp white backdrop gives this marble-like surface a timeless, uncluttered look.



Tahiti Sands

W702

Warm and cool neutral tones are blended into an off-white limestone texture, helping this stone-like surface create a lively, yet relaxing look with an earthy flair.







Darlington Cherry

Our planked, off-white cherry design creates a warm, inviting space while the straight grain refines the look.



Legacy Ash

This taupe wood grain pattern mimics a planked design, offering welcoming & light serenity. Pair it with neutral grain finishes for a classic look.







Staccato

With light grey converging lines on a plane of white, wood-like Staccato's relaxed streaking coats a space in calm and comfort.



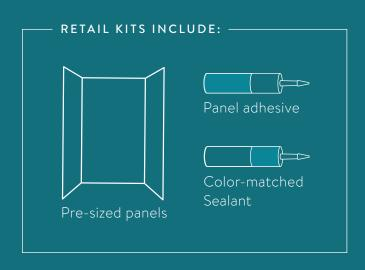
Aria White

W7001

Solid white through and through, this stone-like surface delivers a crisp, clean style that can feel classic, modern and anything in between.



We thought outside the box to deliver a shower inside a box.



Both Menards & Lowe's exclusive retail kits include our patented panels, adhesive and color-matched sealant for a grout-free application in as quick as 2.5 hours. With panels already pre-cut and available at standard shower & bath surround sizes, installation is simple—making for a thrilling transformation.





Nestos Marble

W/026

This large-scale Sequoia marble design shines in a warm white with light hues and a compelling linear movement.

42

MENARDS EXCLUSIVE DESIGNS





NEW DESIGN

White Sands

The warm tonal colors move across the surface mimicking wind-swept sands.



NEW DESIGN

Tahoma Ash

This warm toned, straight grain design paired with partial cathedral peaks offers a natural, elevated look to any space.



RETAIL KIT COLLECTIONS — MENARDS EXCLUSIVE DESIGNS





Costa Grey


Simplicity is the name of the game with this cool pewter grey, tinged with warm off-white streaks.



Bianco Granite

W7007

This granite design blends white, beige and grey in a soft linear movement with medium contrast. It's cool, calm and collected with a relaxing, elegant vibe.



RETAIL KIT COLLECTIONS — LOWE'S EXCLUSIVE DESIGNS






Marmafino

Granite-inspired shower walls with coordinating neutral surfaces turn traditional into timeless, ushering you into a calm, inviting oasis.



Vienna Marble

Scattered grey and beige veining across a toasted white background creates a space of welcoming luxury.



|

RETAIL KIT COLLECTIONS — LOWE'S EXCLUSIVE DESIGNS





Spanish Sands

W7014

This limestone lookalike comes in a warm grey interfused with linear directional features in shades of grey with hints of caramel.



Norwegian Elm

W7015

Modern with clean lines, this straight grain is intermingled with subtle cathedrals in an overall light neutral color. This is the definition of calm.



It's easy to create a modern and soothing sanctuary with Wetwall™ Waterproof Panels. We can help bring your vision to life with additional technical resources, specification guides, videos and more.






EXPLORE MORE HELPFUL RESOURCES

Back Wall Configurations



TONGUE EDGE + FLAT EDGE

The easy-to-handle TE/FE panels are ideal for a seamed back wall.



GROOVE EDGE + FLAT EDGE

The easy-to-handle GE/FE panels are ideal for a seamed back wall.



FLAT EDGE + FLAT EDGE

The FE/FE panels are best for a one piece wall.

Wing Wall Configurations



BULLNOSE EDGE + FLAT EDGE


The Bullnose Edge is perfect for wing wall or terminating walls.

Utility Wall Configurations



TONGUE EDGE + GROOVE EDGE

This most flexible panel is used when you want to continue the design beyond the single-panel widths.




TONGUE EDGE + BULLNOSE EDGE

Use this Bullnose Edge combined with a TE to cap the end of the TE/GE panels.



GROOVE EDGE + BULLNOSE EDGE

Use this Bullnose Edge combined with a GE to cap the end of the TE/GE panels.



BULLNOSE EDGE + BULLNOSE EDGE

With two Bullnose Edges, this is the ideal panel to feature behind a free-standing bathtub or a stand-alone wall.







Shop Accessories
COMPLETE
YOUR BATHROOM
TRANSFORMATION

STORAGE SOLUTIONS

Complete your bathroom transformation with coordinating, prefabricated niches & shelves. Available in Designer White (as shown) & Antique White.







SINGLE SHELF RECESSED NICHE



CORNER SHELF


STICK & SEAL



Hold your project together with high performance Wilsonart® Adhesive. Its outstanding bond strength and high heat resistance make it the ideal adhesive for Wetwall installation.







Want to try before you buy?

WE COME IN A SAMPLE SIZE

Seeing it in real life is the best way to experience the beauty of the design. Discover how lightweight yet sturdy, durable and scratch-resistant Wetwall bathroom panels really are.



ORDER A
SAMPLE
(OR A FEW)

Looking for where to buy?

GET A SHOWER WITHOUT TAKING A BATH

From customizable designs to fit your unique spec to our patented locking panels that arrive in an all-in-one DIY kit, you'll find Wetwall at kitchen & bath showrooms, through a contractor or exclusively at Lowe's and Menards.



FIND WHERE



|



WOW.



WETWALL.

GET INSPIRED AT WETWALL.COM